

PACRIM 2011

Pre-EHDI Meeting

State of Hawai'i

February 19, 2011

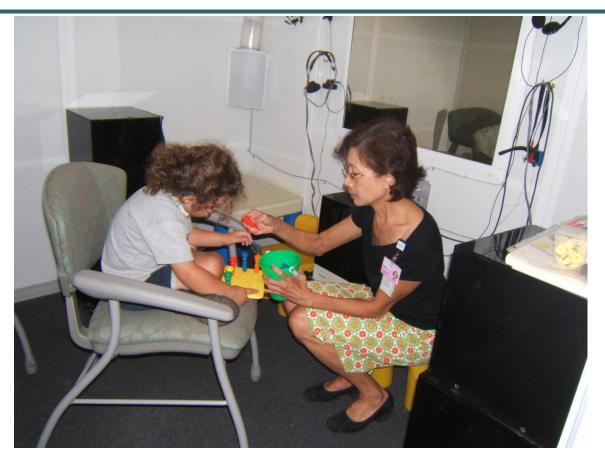
Hawaii Newborn Hearing Screening Program (NHSP)

Ohana Time and Deaf Santa






Ikaika and Yusnita



Ikaika CPA Hearing Test







Ohana Time with Janet and Vickie







NHSP 2008 SUMMARY DATA				
	HAWAII	US *		
TOTAL BIRTHS	19,445	3,492,621		
TOTAL SCREENED (%)	19,170 (98.6%)	3,384,007 (96.9%)		
TOTAL NOT PASSED (%)	229 (1.2%)	69,490 (2.1%)		
TOTAL HEARING LOSS (%)	71 (31.0%)	4,054 (6.5%)		
PREVALENCE OF HEARING LOSS	3.7 per 1000 screened **	1.3 per 1000 screened		
 * 47 states and 2 territories (Guam, CNMI) ** Highest in Nation 				

Early Intervention Status 2008

	HAWAII	US
Hearing Loss	71	4,054
Total Receiving Part C EI	57 (80.2%)	2,657 (66.0%)
Total Not Receiving El	13 (18.3%)	1,369 (34.0%)

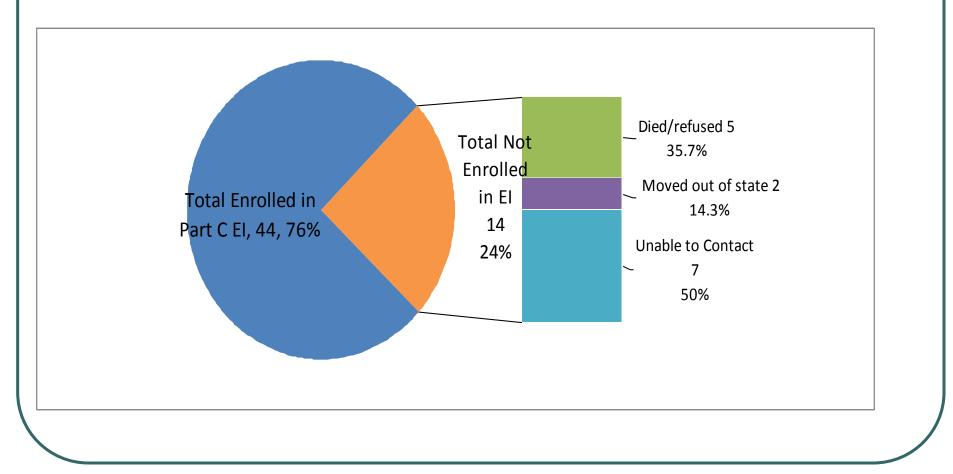
NHSP 2009 DATA

Total Births	18,875
 Total Screened (INPT/OTPT) 	18,389(97.4%)
 Total pass screening 	18,183
% pass before /after 1 month	98.3%/1%
 Total not pass screening 	206
Receiving Diagnostics	170
 Normal hearing 	65
Total hearing loss	58
 Hearing loss not confirmed 	47

Early Intervention Status 2009

	HAWAII	US 2009 Data not yet available
Hearing Loss	58	
Total Receiving Part C EI	44 (76.0%)	
Total Not Receiving EI	14 (24.0%)	
Enrolled before/after 6 months	32 /12	

2009 Hawaii Early Intervention Services



NHSP CHALLENGES

- One hospital provides aggregated data and the military hospital provides screening data only
- Lack of contracted audiologists
- Needs to establish protocols to obtain hearing amplification info.
- Needs to strengthen collaboration with EI to obtain enrollment information

What will be Accomplished This Year

• Electronic data base system

Administrative Rules





Mahalo Nui

Hope to see you next time!